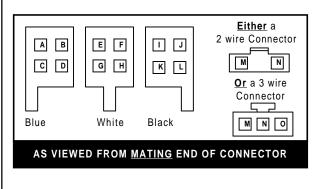


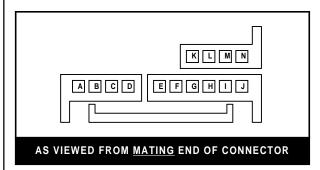
General Motors Radio Wire Harnesses

Up To 1989-1990



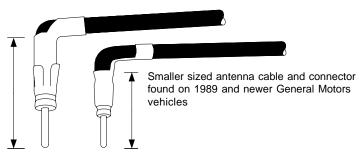
Pin	What It Is	Typical GM Factory In Dash Wire Color	Typical New Radio Equivalent Wire Color
Α	Right Rear Spkr (-)	Light Blue	Purple w/ Black Stripe
В	Left Rear Spkr (-)	Yellow	Green w/ Black Stripe
С	Right Rear Spkr (+)	Dark Blue	Purple
D	Left Rear Spkr (+)	Brown	Green
Е	Left Front Spkr (+)	Tan	White
F	Right Front Spkr (+)	Light Green	Gray
G	Left Front Spkr (-)	Light Gray	White w/ Black Stripe
Н	Right Front Spkr (-)	Dark Green	Gray w/ Black Stripe
I	Power Antenna Turn On	Pink (if available)	Blue
J	+12 Volt Ignition Wire	Yellow	Red
K	Headlight Dimmer Wire	Gray	Orange (if available)
L	Ground Wire	Black	Black
М	+12 Volt Battery Wire	Orange	Yellow
N	Not Used	Not used	

1989-1990 And Newer



Pin	What It Is	Typical GM Factory In Dash Wire Color	Typical New Radio Equivalent Wire Color
Α	Left Front Spkr (-)	Light Gray	White w/ Black Stripe
В	Left Front Spkr (+)	Tan	White
С	Right Front Spkr (-)	Light Green	Gray w/ Black Stripe
D	Right Front Spkr (+)	Dark Green	Gray
Е	Ground Wire	Black	Black
F	Not Used		
G	Headlight Dimmer Wire	Gray	Orange (if available)
Н	Power Antenna Turn On	Pink (if available)	Blue
1	+12 Volt Ignition Wire	Yellow	Red
J	+12 Volt Battery Wire	Orange	Yellow
K	Right Rear Spkr (-)	Light Blue	Purple w/ Black Stripe
L	Right Rear Spkr (+)	Dark Blue	Purple
М	Left Rear Spkr (-)	Yellow	Green w/ Black Stripe
N	Left Rear Spkr (+)	Brown	Green

Standard sized antenna cable and connector



Publication, Duplication, or Retransmission Of This Document Not Expressly Authorized In Writing By The Install Doctor Is Prohibited. Protected By U.S. Copyright Laws. © 1997,1998,1999,2000.